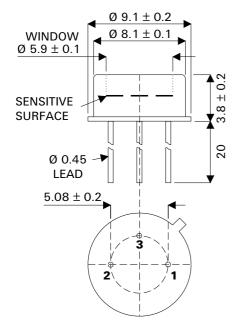
SMP525G-FM



MECHANICAL DATA Dimensions in mm.



TO-39 Package

Pin 1 – Anode

Pin 2 – Cathode Pin 3 – Case

P.I.N. PHOTODIODE

FEATURES

- ASYMMETRIC RECEIVING ANGLES
- VISIBLE AND UV BLIND
- PHOTODIODE ISOLATED FROM PACKAGE
- EXCELLENT LINEARITY
- LOW NOISE
- WIDE SPECTRAL RESPONSE
- LOW LEAKAGE CURRENT
- LOW CAPACITANCE
- RG850 INTEGRAL OPTICAL FILTER
- TO39 HERMETIC METAL CAN PACKAGE
- EMI SCREENING MESH AVAILABLE

DESCRIPTION

The SMP525G-FM is a Silicon P.I.N. photodiode incorporated in a hermetic metal can package. The electrical terminations are via two leads of diameter 0.018" on a pitch centre diameter of 0.2". The can structure incorporates an optical filter that only transmits infra-red light. The photodiode is electrically isolated from the package, which has a separate earth lead.

The photodiode active area provides asymmetric viewing angles in two orthogonal directions. The photodiode structure has been optimised for high sensitivity, asymmetric light measurement applications. The metal can, isolated photodiode and optional screening mesh ensure a rugged device with a high degree of immunity to conducted and radiated electrical interference.

ABSOLUTE MAXIMUM RATINGS (T_{case} = 25°C unless otherwise stated)

-40°C to +70°C
-45°C to +80°C
0.35% per °C
x2 per 8°C rise
60V

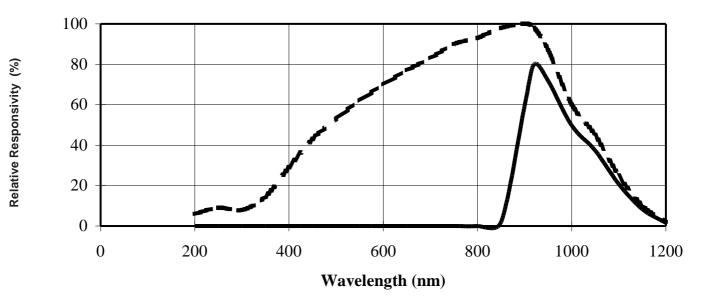
Semelab plc. Telephone (01455) 556565. Telex: 341927. Fax (01455) 552612.



$\textbf{CHARACTERISTICS} (T_{amb} = 25^{\circ}\text{C unless otherwise stated})$

Characteristic	Test Conditions.		Min.	Тур.	Max.	Units
Responsiv ely	λ at 900nm		0.45	0.55		A/W
Active Area				2.05		mm ²
Dark Current	E = 0 Dark	1V Reverse		0.25	4	nA
	E = 0 Dark	10V Reverse		4	10	
Breakdown Voltage	E = 0 Dark	10µA Reverse	60	80		V
Capacitance	E = 0 Dark	0V Reverse		45		pF
	E = 0 Dark	20V Reverse		6		- pi
Rise Time	30V Reverse					
	50Ω					ns
NEP	900nm				0.45	W/√Hz

Spectral Response

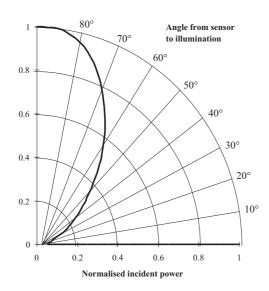




SMP525G-FM

Directional Characteristics 1 0.9 0.8 Normalised Incident Power 0.7 0.6 0.5 0.4 0.3 0.2 0.1 0 0 10 20 30 40 50 60 70 80 90 Angle from sensor to illumination

Directional characteristics



Directional Characteristics 1 0.9 0.8 Normalised Incident Power 0.7 0.6 0.5 0.4 0.3 0.2 0.1 0 0 10 20 30 40 50 60 70 80 90 Angle from sensor to illumination

Directional characteristics

